
remote control cars

(23" - 0.58 metres)

all dimensions and specifications shown are approximate only and subject to change



Specifications & features:


- Remote control cars are fitted with designed drive and model steering systems, incorporating the very best Swiss Maxon motors for performance and reliability where it is most needed.
- Should you need a specific car body which we do not have in our current range, please do hesitate to contact us. We have completed many bespoke designs for customers.
- Every console has a realistic sound effect of a car engine when idling or changing up and down through the gears. Volume control and an attract mode feature allow for continuous sound at all times or only when the cars are in use.
- Proportional speed in both forward and reverse gives players extra control.

Specifications & features continued:



www.parquedebolas.com

- Electronic multi coin mechs fitted as standard. Note acceptors also available (currency restrictions may apply). Alternatively, can be supplied ready to interface with customer's own card swipe system.
- Electronic credit display allows the operator complete control over the price of play.
- Car chassis moulded from polypropylene with additional support from substantial front and rear bumpers to ensure models are strong, extremely hard wearing and ready to withstand constant daily use and abuse.
- An extensive selection of car tops are available, please refer to car models leaflet for pictures and information. All tops have the same fixing method which means changing theme can be done easily and inexpensively.
- With no direct staffing, our standard technology provides the desired minimal maintenance, excellent payback and consistent profits.
- Indoor or outdoor operation with all age appeal. Available in sets of 4,6,8,10 or 12 models, please see recommended area sizes over.



all dimensions and specifications shown are approximate only and subject to c

example shown 4 models

www.parquedebolas.com

Standard car set includes: (example 6 model unit)

- 1 master twin console. Power supply unit provides 24V AC and must be located within 9 metres of this console. 2 slave consoles which connect directly to the master console via standard 6 metre cables. PVC covers.

- 6 car models, please see car top leaflet for full range available. All tops are available in a variety of standard PVC colours. Some tops, for example off road safari animal theme, are manufactured using a printed effect PVC.

- Special spray painted tops are also available. Please ask for more information and see example below.

- 12 batteries (one spare battery per car) and 6 module battery charger (115 - 230V), must be stored indoors.


- 1 power supply unit (115-230V), can be located outdoors. Spare car chassis, comprehensive spares pack and manuals.

- Please refer to installation recommendations for more information.

logos are a great way to customise and theme tops to complement your "off road zebra own play area theme" example from our printed PVC range

a painted track floor combined with basic obstacles is a simple but effective way of providing area features for players

picture opposite shows our consoles installed with customer's own swipe card interface unit instead of normal multi coin mechs



typical console mounting fence

"fire engine" example from our animated car body range

> special spray painted example from our sports car body range

recommended area sizes

4 cars 6 cars 5 x 4 (metres) 6 x 6 (metres) 16 x 13 (ft) 20 x 20 (ft)

8 cars 10 cars 8 x 6 (metres) 8 x 8 (metres) 25 x 20 (ft) 25 x 25 (ft)

12 cars

10 x 8 (metres) 33 x 25 (ft)

if unsure please do not hesitate to contact us